Grenada: health profile

World Health Organization

Selected indicators (2010)

			Country	Regional average	Global average
General	Total population (thousands)		104	...	...
General	Population living in urban areas (%)		39	80	50
General	Gross national income per capita (PPP int. $)		9 930	24 620	10 869
Mortality and burden of disease	Life expectancy at birth* (years)	Male	69	73	66
Mortality and burden of disease	Life expectancy at birth* (years)	Female	77	79	71
Mortality and burden of disease	Life expectancy at birth* (years)	Both sexes	73	76	68
Mortality and burden of disease	Under-five mortality rate (per 1000 live births)	Both sexes	11	18	57
Mortality and burden of disease	Adult mortality rate* (probability of dying between 15 and 60 years per 1000 population)	Both sexes	197	125	176
Mortality and burden of disease	Maternal mortality ratio (per 100 000 live births)		24	63	210
Mortality and burden of disease	Prevalence of tuberculosis (per 100 000 population)		4	36	178

Grenada is located in the WHO Region of the Americas.

▲ Country

○ Regional average

* Data refers to 2009.

Last update: May 2012.

Per capita total expenditure on health

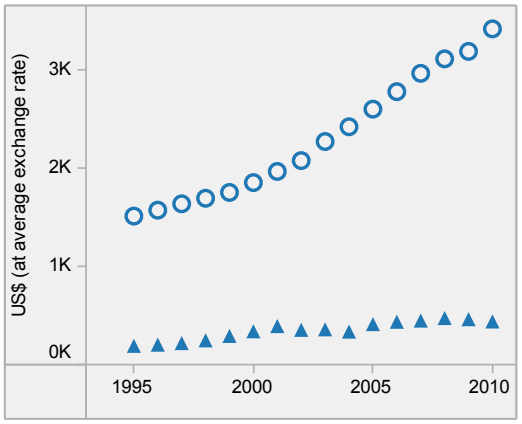

DTP3 immunization among 1-year-olds

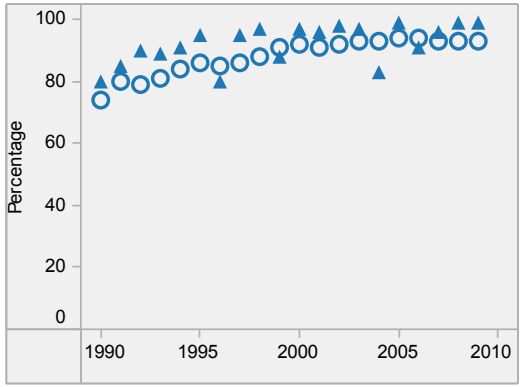

Children aged under-5 stunted

Distribution of years of life lost by causes (2008)

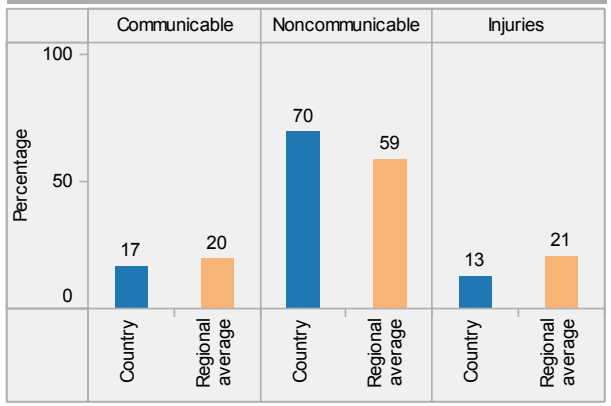

Distribution of causes of deaths in children under-5 (2010)

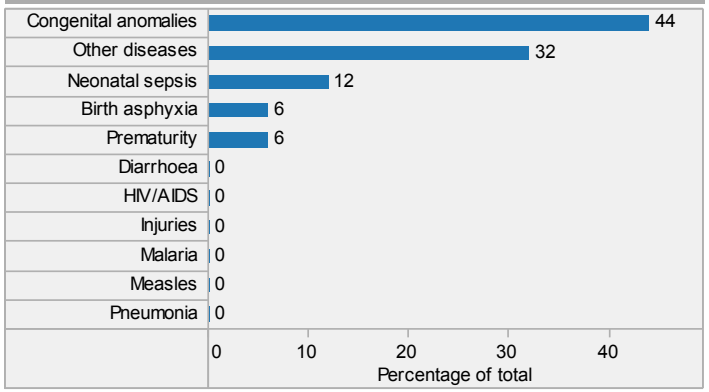

Under-5 mortality rate

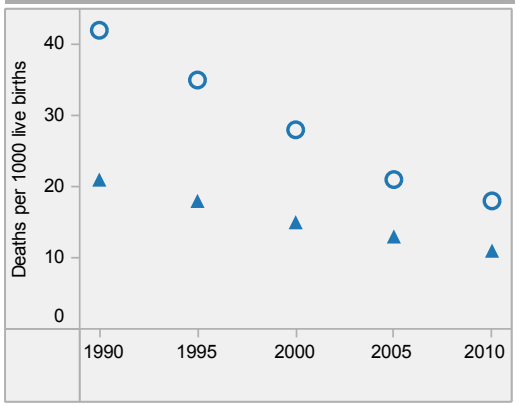

Grenada: health profile

World Health Organization

Health workforce*

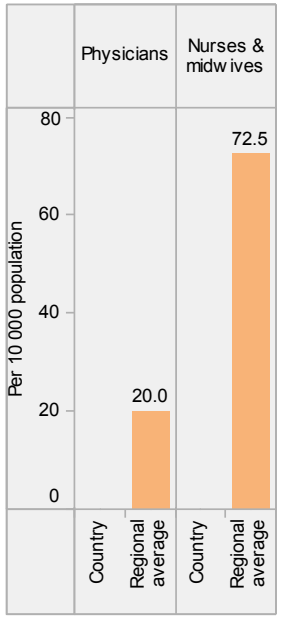

Utilisation of health services*

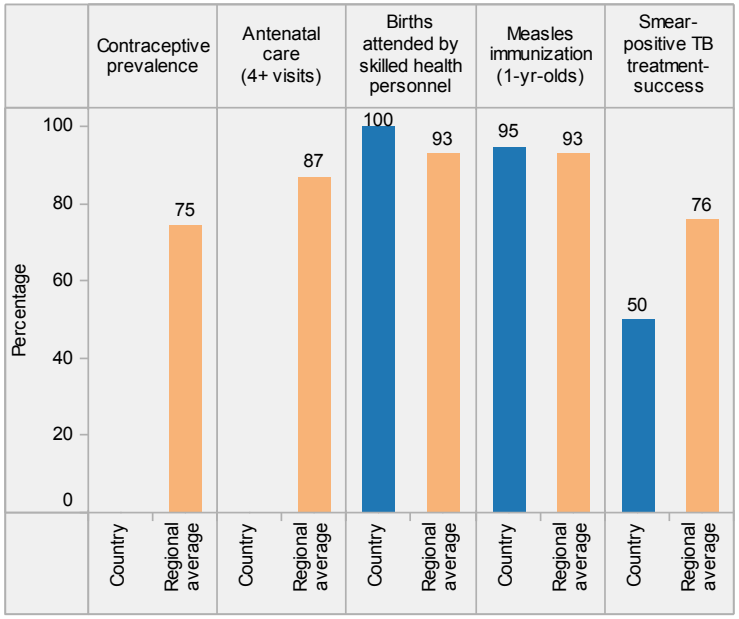

Inequities in health service utilization**

Inequities in mortality**

Adult risk factors

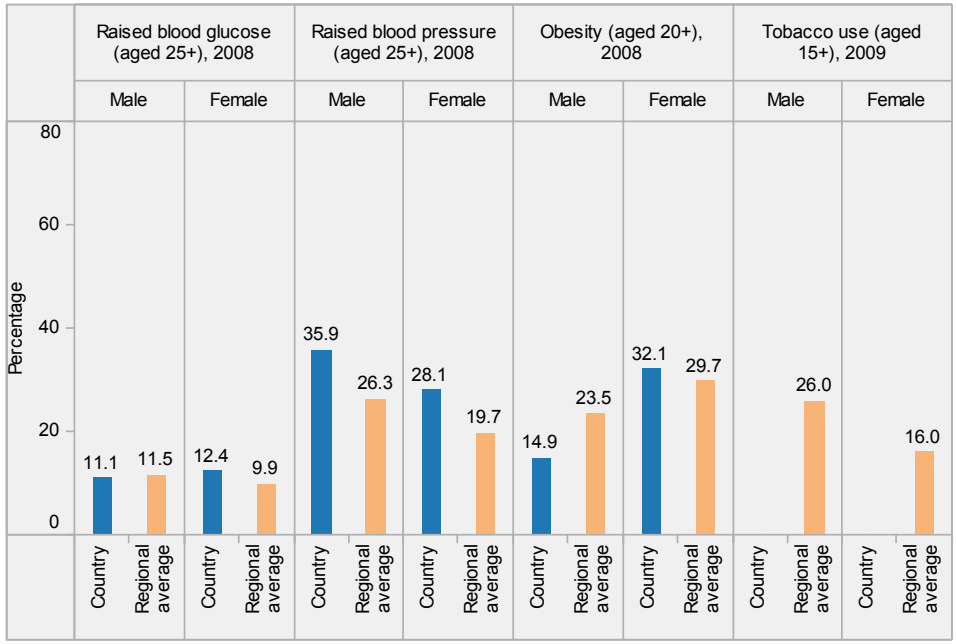

Population using improved water and sanitation

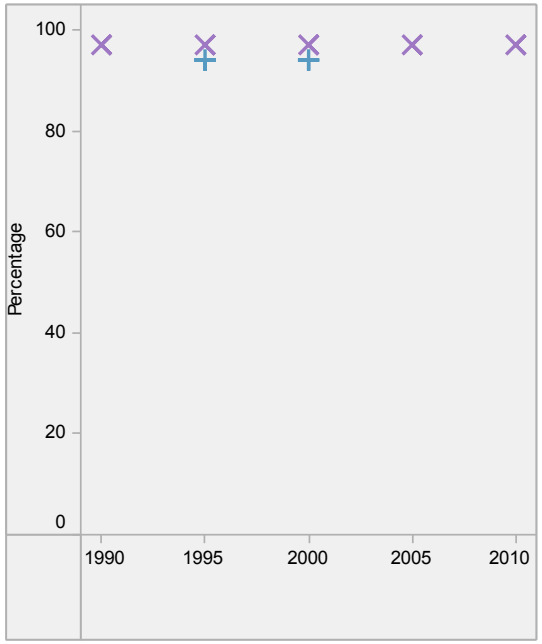

Grenada is located in the WHO Region of the Americas.

* Data refer to latest year available from 2005. For specific years and references, visit the Global Health Observatory at www.who.int/gho.

** For data source and year, see the World Health Statistics 2012.

Population using improved water and sanitation

+ Improved drinking-water sources

× Improved sanitation facilities

Last update: May 2012.