

	Population (millions)			
	1995	2000	2025	2050
All adults, ages 15+	2.892	3.251	4.906	6.029
Female adults	1.500	1.682	2.517	3.101
All youth, ages 0-14	1.671	1.670	1.553	1.509
Female youth	0.826	0.826	0.766	0.745

Source: United Nations Population Division, World Population Prospects 1950-2050 (2000 revision)

Real GDP per capita (PPP), US Dollars	
1975	3044
1980	3747
1985	4135
1990	3716
1995	2036
2000	2504

Source: World Health Report 2002

SMOKING PREVALENCE

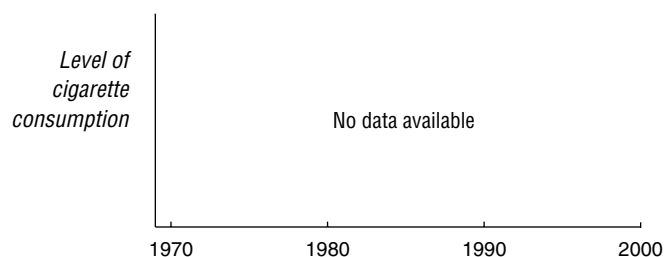
Adult (18-65 Year Olds)		Youth (9-17 Year Olds)		Health Professionals	
Males	60	Males	24	Males	-
Females	15.6	Females	20	Females	-
				Overall	-

Adult and Youth: Smoking in Bishkek, measured by Dr. C. Bekbasarova (survey year unknown); World Health Organization. (1998). *Tobacco or health in Kyrgyzstan: Report of a WHO Mission to Bishkek 5-8 October, 1998.*

Health professional: No data available

TOBACCO ECONOMY

Annual per capita Consumption, Three Year Moving Average



Annual Cigarette Consumption

Year	Per capita Consumption (cigarette sticks)	Total Consumption (millions of cigarette sticks)
1970	-	-
1980	-	-
1990	-	-
1995	-	-
2000	-	-

Annual Tobacco Trade and Agriculture Statistics

	Unit of Measurement	1970	1980	1990	1995	2000
Cigarette imports	sticks in millions	-	-	-	204	-
Cigarette exports	sticks in millions	-	-	-	-	-
Tobacco leaf imports	metric tons	-	-	-	99	1571
Tobacco leaf exports (% of total exports)	metric tons (%)	- (-)	- (-)	- (-)	36527 (5.25%)	26574 (-)
Cigarette production	sticks in millions	-	3818	3974	1332	3169
Tobacco leaf production	metric tons	-	-	-	17600	34613
Land devoted to tobacco growing (% of agricultural land)	hectares (%)	- (-)	- (-)	- (-)	8500 (0.08%)	14465 (0.13%)
Employment in tobacco manufacturing	people	-	-	1471	-	-

Retail Price of 20 Cigarettes with Tax

Type	US \$	Local
Domestic brand	-	-
Foreign brand	-	-

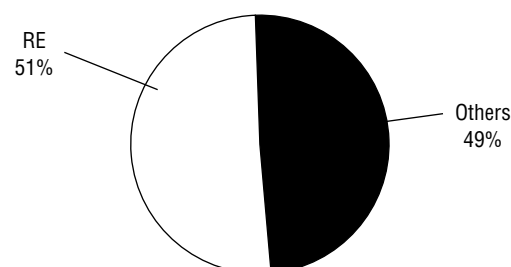
Source: No data available

Cigarette Taxes and Duties

Excise duty	70 LCU/1000 filtered cigs; 15 LCU/1000 plain cigs
Sales tax	20%
Import duty	10%
Other import duties	0.15%

Source: ERC

Market Share by Cigarette Manufacturer, 2000



Source: ERC

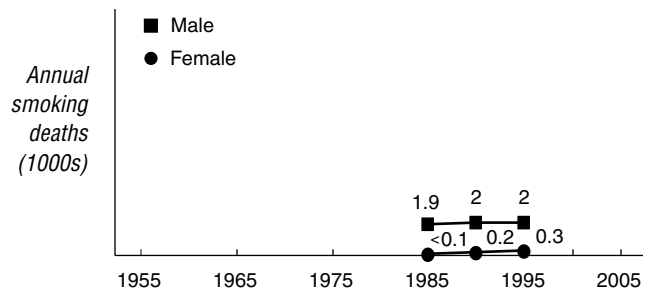
SMOKING-ATTRIBUTED DISEASE IMPACT

Numbers of Deaths Attributed to Smoking/Total Deaths, 2000

Cause	Males (by age)			Females (by age)		
	0-34	35-69	70+	0-34	35-69	70+
Lung cancer	-/3	187/221	55/78	-/2	15/62	0/34
All cancer	-/101	289/1053	80/425	-/99	18/807	0/479
Vascular	-/300	608/3895	113/3248	-/134	55/2369	0/5463
Respiratory	-/830	406/855	247/794	-/689	53/422	0/837
All other	-/3012	278/3390	17/765	-/1521	13/1286	0/1339
All causes	-/4243	1581/9193	457/5232	-/2443	139/4884	0/8118

Source: Peto, Lopez, et al., 1992, 1994 (update 2003)

Smoking-Attributed Numbers of Deaths per Year, Ages 35-69 Only



INFRASTRUCTURE FOR TOBACCO CONTROL

National Tobacco Control Provisions

Tobacco Bans and Restrictions	Not				Tobacco Requirements and Regulations	Not			
	Banned	Restricted	Regulated	Unknown		Required	Regulated	Regulated	Unknown
Advertising in certain media		X			Advertising health warnings/messages	X			
Advertising to certain audiences	X				Age verification for sales				X
Advertising in certain locations		X			Manufacturing licensure	X			
Advertisement content or design		X			Package health warning/message			X	
Sponsorship or promotion for certain audiences			X		Label design on packaging			X	
Sponsorship advertising of events				X	Ingredient/constituent information on package label	X			
Brand stretching			X		Amount of tar		X		
Sales to minors	X				Amount of nicotine		X		
Sales by minors				X	Amount of other ingredients/constituents		X		
Place of sales				X	Product constituents as confidential information				X
Vending machines				X	Product constituents as public information				X
Free products			X		Constituent disclosure by brand				X
Single cigarette sales			X		Constituent disclosure in the aggregate				X
Misleading information on packaging				X					
Smoking in government buildings (incl. worksites)			X						
Smoking in private worksites		X							
Smoking in educational facilities	X								
Smoking in health care facilities	X								
Smoking on buses	X								
Smoking on trains	X								
Smoking in taxis			X						
Smoking on ferries			X						
Smoking on domestic air flights			X						
Smoking on international air flights				X					
Smoking in restaurants			X						
Smoking in nightclubs and bars			X						
Smoking in other public places				X					

Other Provisions	Yes	No	Unknown
National tobacco control committee	X		
Tobacco control education/promotion			X
Anti-smuggling provisions			X
Litigation enabling provisions			X

Refer to Appendix B for more information about national tobacco control provisions.